Rebuild better A framework for equitable recovery in greater Los Angeles



Amy Liu, Brookings Metropolitan Policy Program | @amy_liuw LAEDC Annual Economic Forecast | February 17, 2021



1

The vision for rebuilding better

Structural trends impacting this vision

2

Principles for action

3



1

The vision for rebuilding better

Structural trends impacting this vision

Principles for action

3





A vision for equitable recovery

"In the wake of the COVID-19 crisis, local leaders will rebuild better, generating higher-quality jobs and wealth creation opportunities in their local economies that advance racial inclusion."

> – Rebuild Better Brookings, 2020



Greater Los Angeles entered the COVID-19 recession among the nation's "superstar" metros, as defined by innovation jobs

Ranking	Metro area	Absolute number of innovation industry jobs
1	New York	210,256
2	San Jose	209,245
3	Los Angeles	201,820
4	Seattle	193,771
5	Boston	169,356
6	San Francisco	163,895
7	Dallas	108,926
8	Washington, DC	86,230
9	San Diego	85,613
10	Chicago	83,502

BROOKINGS

Source: Brookings, "The case for growth centers," 2019

The region also entered the pandemic recession making some inroads towards growth, prosperity, and inclusion







The region also entered the pandemic recession making some inroads towards growth, prosperity, and inclusion









BROOKINGS

Source: Brookings, "Metro Monitor," 2021

The region also entered the pandemic recession making some inroads towards growth, prosperity, and inclusion











6/53 of very large metro areas



BROOKINGS

Source: Brookings, "Metro Monitor," 2021

Meanwhile, the region's earnings gap by race widened slightly while the neighborhood income gap decreased dramatically

Racial inclusion in Greater Los Angeles 2009-2019

1+\$121

increase in white people/people of color median earnings gap

Rank: 19th / 53

Geographic inclusion in Greater Los Angeles 2009-2019

↓-\$3,681

increase in top/bottom neighborhoods median household income gap

Rank: 1st / 53

The vision for rebuilding better

Structural trends impacting this vision

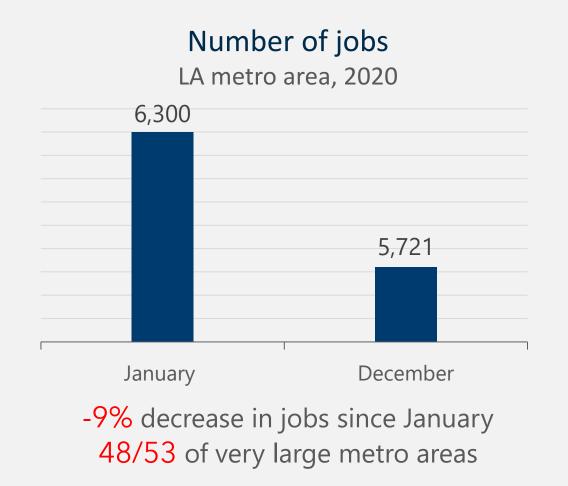
2

Principles for action

3

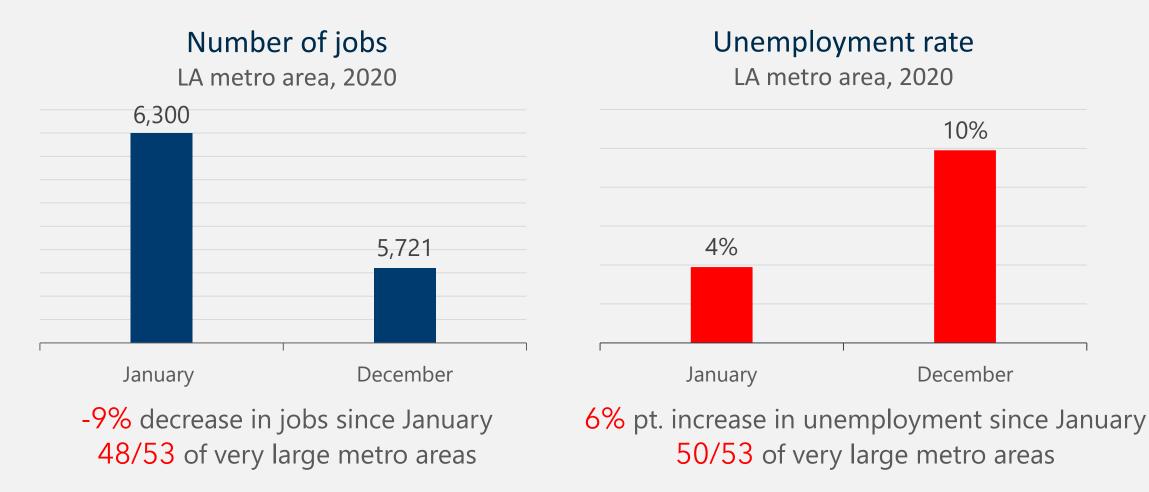


COVID-19 and public health restrictions have devastated the greater Los Angeles economy





COVID-19 and public health restrictions have devastated the greater Los Angeles economy

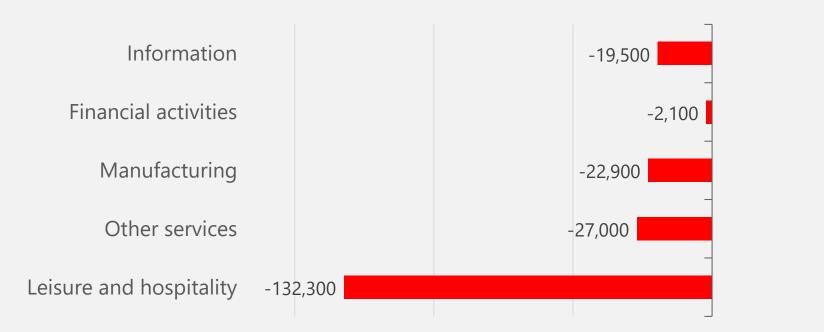


BROOKINGS

Source: Brookings, "Metro Recovery Index," January 2021

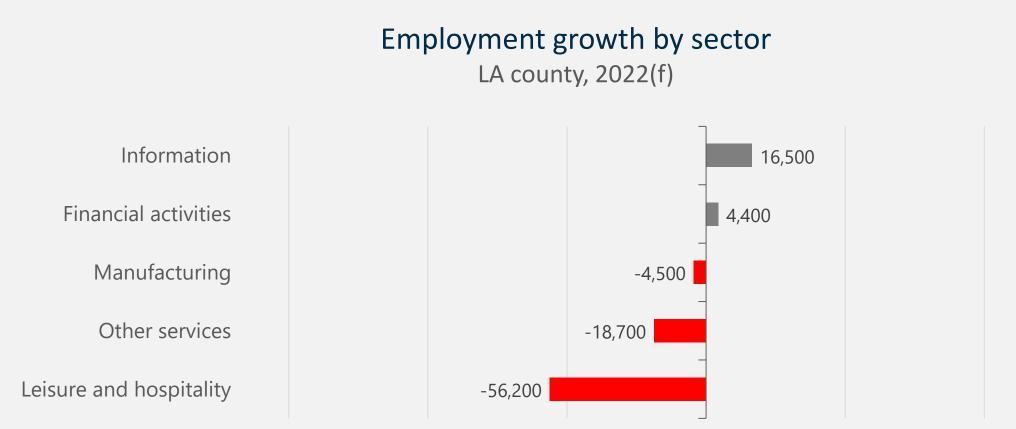
No industries were spared, although workers in restaurants, leisure, and hospitality were most hard-hit

Employment growth by sector LA county, 2020



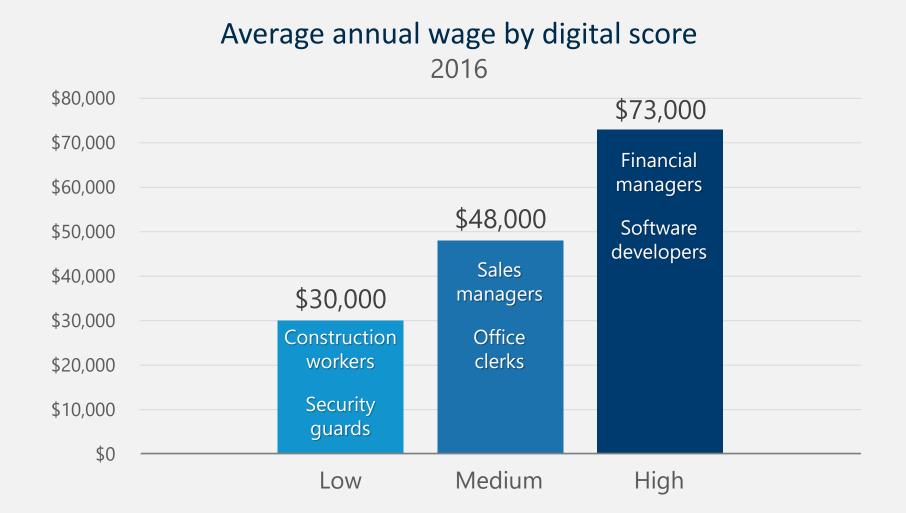


However, in a sign of a split recovery, workers employed in digital industries will fare well while those in local services will struggle





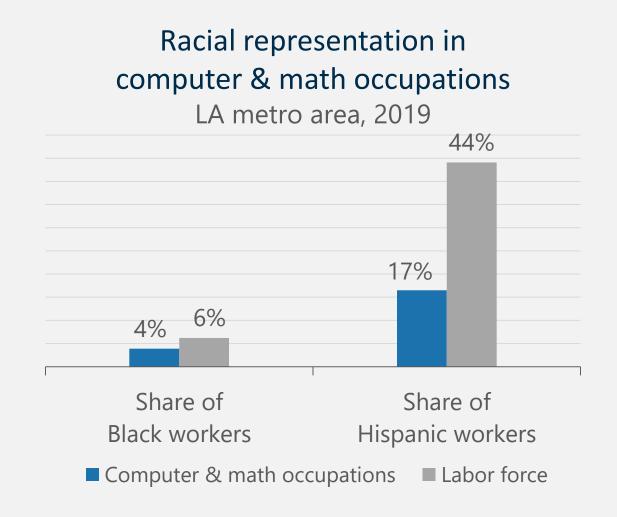
The high demand for workers with digital skills can be a platform for inclusion, leading to higher wages



Source: Brookings, "Digitalization and the American workforce," 2017

BROOKINGS

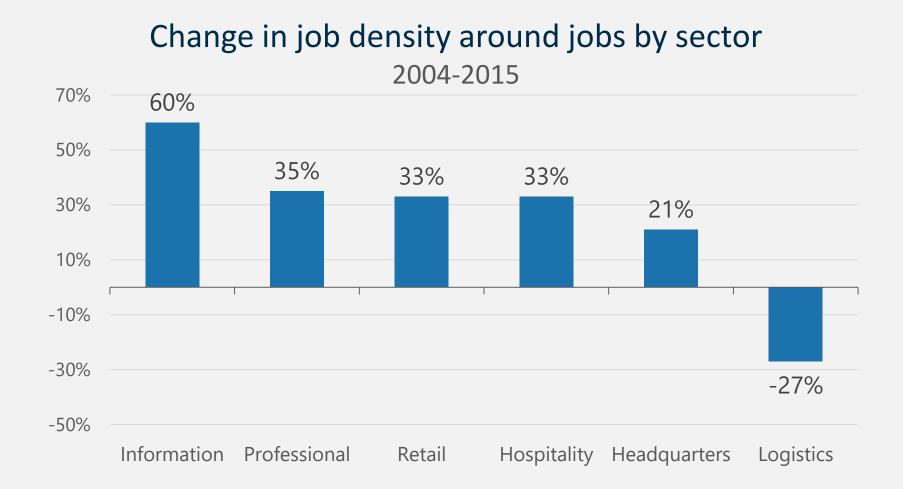
However, Black and Hispanic talent in greater Los Angeles are underrepresented in high-demand, well-paying tech occupations



Source: Brookings analysis of 2019 ACS data

BROOKI

Meanwhile, there is a demand for density, with high-wage and low-wage services jobs clustering the most at the neighborhood scale



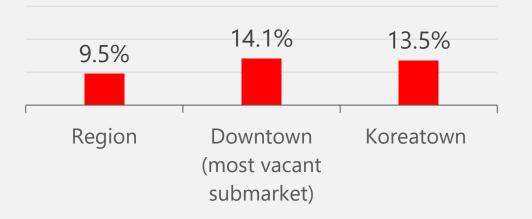
Source: Brookings, "The Great Real Estate Reset: A data-driven initiative to remake how and what we build," December 2020

BROOKI

As the region considers the opportunity for job density, the Los Angeles office market remains soft across neighborhood types

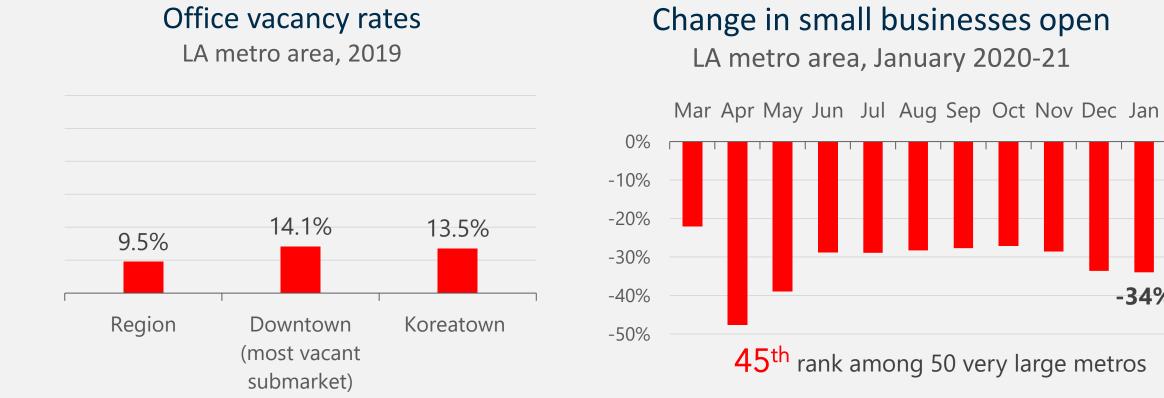
Office vacancy rates

LA metro area, 2019



Source: Brookings, "The Great Real Estate Reset: A data-driven initiative to remake how and what we build," December 2020; BROOKIN Brookings, "Metro Recovery Index," January 2021

As the region considers the opportunity for job density, the Los Angeles office market remains soft across neighborhood types



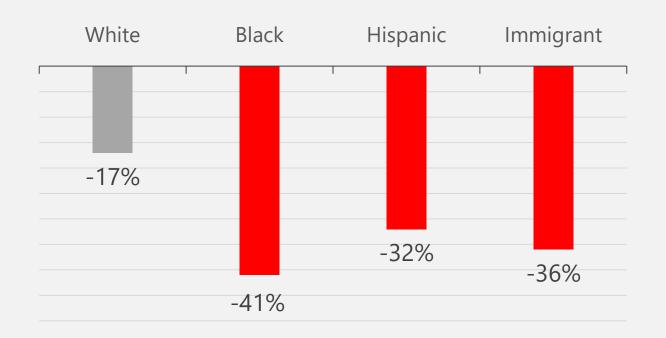
45th rank among 50 very large metros

-34%

Source: Brookings, "The Great Real Estate Reset: A data-driven initiative to remake how and what we build," December 2020; BROOKIN Brookings, "Metro Recovery Index," January 2021

Black, Hispanic, and immigrant business owners are uniquely vulnerable, as seen at the beginning of the pandemic

Percent change in business ownership by demographic United States, February 2020-April 2020

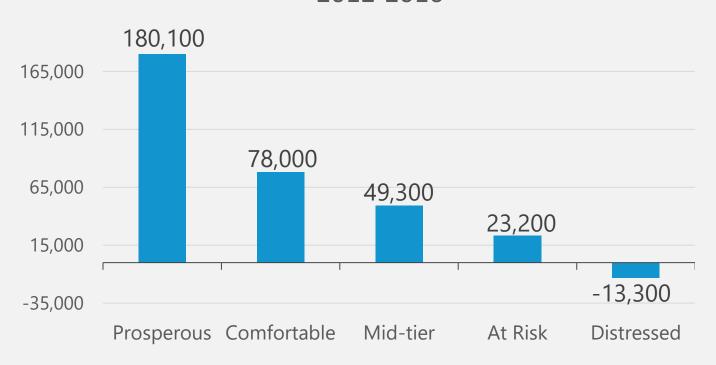


Source: NBER, "The Impact of COVID-19 on Small Business Owners: Evidence of Early-Stage Losses from the April 2020 Current Population Survey," 2020



Small business recovery favors prosperous neighborhoods, exacerbating pockets of concentrated advantage and disadvantage

Increase in business establishments 2012-2016



54%

of new businesses during the recovery were in **prosperous zip codes**

BROOKINGS

Source: Economic Innovation Group, "Distressed Community Index," 2018

The vision for rebuilding better

Structural trends impacting this vision Principles for action

3



Across the country, local leaders are adopting these principles of action to pursue a quality, equitable economy







Set goals

Pursue a holistic agenda (quality jobs, people, and places)

Build institutional capacity



Across the country, local leaders are adopting these principles of action to pursue a quality, equitable economy





Pursue a holistic agenda (quality jobs, people, and places)

Build institutional capacity



Leaders in the San Diego region set region-wide goals for achieving an inclusive economy



- Train 20,000 locally-produced skilled workers per year
- Create 50,000 quality jobs in small businesses and start-ups
- Create 75,000 newly thriving households, all by 2030



Talent providers	Local employers	Community
Cajon Valley Union School District	AECOM	Central San Diego Black Chamber of Commerce
CSU San Marcos	NAVWAR	City of San Diego
MiraCosta Community College	San Diego Gas & Electric	Neighborhood House Association
UC San Diego	Teradata	San Diego & Imperial Counties Labor Council

BROOKINGS

Across the country, local leaders are adopting these principles of action to pursue a quality, equitable economy






Set goals

Pursue a holistic agenda (quality jobs, people, and places)

Build institutional capacity



To grow good jobs, the Cincinnati business community is scaling minority-owned businesses



- Identified 67 high-potential MBEs
- Positioned them to generate
 \$1.5 billion in aggregate annual revenues
- Created over 3,500 new jobs



CINCINNATI MINORITY BUSINESS COLLABORATIVE

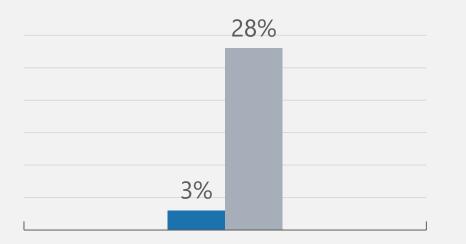
Program elements

- Rigorous, competitive selection process focused on growth businesses
- Regional and national subject-matter experts
- Customized, intensive wrap-around services and TA
- Access to local, regional, national capital providers
- Access/intros to new client opportunities

BROOKINGS

Related, in Birmingham, the mayor and coalition of CEOs launched VITAL, a program to improve annual corporate spending with MWDBEs

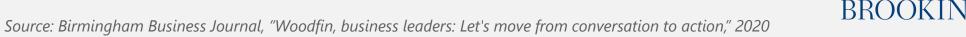
Black representation gap in business ownership Birmingham metro area, 2018



Share of Black population

Business owners Total population

Participating companies	President/CEO
Alabama Media Group	Tom Bates
Protective Life Corporation	Rich Bielen
Hoar Construction	Turner Burton
Shipt	Kelly Caruso
Alabama Power	Mark Crosswhite
Mayer Electric	Nancy Goedecke
Altec Inc.	Lee Styslinger, III
Encompass Health	Mark Tarr
Regions Financial Corporation	John Turner
Blue Cross Blue Shield	Tim Vines
University of Alabama (UAB)	Dr. Ray Watts
Birmingham Business Journal	Joel Welker



On skills, Virginia is incentivizing unemployed workers to gain skills for high-demand jobs, working with community colleges and employers



A new nonprofit partnership with 20 of the state's leading businesses and 23 of the state's community colleges. **Workers are paid \$1,000 to attend** community college programs to reskill for high-demand industry jobs.





On quality places, Portland has created community investment trusts that enable residents to co-own, and benefit from, new redevelopments



A model developed and launched in Portland by nonprofit Mercy Corps that offers affordable, communal real-estate ownership opportunity to residents (\$10-\$100 per month per investor).



Photos courtesy of Mercy Corps and the Community Investment Trust

Across the country, local leaders are adopting these principles of action to pursue a quality, equitable economy







Set goals

Pursue a holistic agenda (quality jobs, people, and places)

Build institutional capacity



The Indy Chamber embeds the value of economic and racial inclusion across their programs



The chamber of commerce for Indianapolis utilizes nontraditional economic development approaches, such as **inclusive employer incentives**, a **reentry entrepreneurship** development initiative, and a rapid response hub for **small businesses** and MWBEs.





Photos courtesy of the Indy Chamber

Portland Means Progress is a new public-private partnership to build a more racially inclusive economy



A collaborative city-wide initiative that supports creating **more work experiences for Black and brown youth**, buying from small local **businesses owned by people of color**, and establishing better workplaces with **DEI trainings** for staff and leadership.





Photos courtesy of Portland Means Progress

COVID-19 Metro Recovery Watch



For more insights, visit https://www.brookings.edu/interactives/ metro-recovery-watch/



Actionable Ideas for Economic Recovery in American Cities


This series of essays offers promising recovery responses for local and state leaders to support job creation and quality business growth, advance job preparation and wage gains, and invest in vibrant, connected communities—all while advancing racial inclusion.



Spotlight on Local Recovery Efforts

This series of case studies, informed by our local partners, lifts up and provides detailed information on novel or promising approaches, practices, and policies that can set the stage for a more equitable COVID-19 economic recovery and for longer-run inclusive economic growth.

View the recovery efforts here »



Metro Recovery Index

This interactive dataset presents a variety of recent, updated data to provide a picture of the impact of the COVID-19 crisis for large and midsized metropolitan areas across the country. The Index's data tracks the labor market, the real estate market, and other areas of economic activity.

View the index here »

View the ideas here »

Rebuild better A framework for equitable recovery in greater Los Angeles



Amy Liu, Brookings Metropolitan Policy Program | @amy_liuw LAEDC Annual Economic Forecast | February 17, 2021

