

# LAEDC

### Monthly Economic Briefing

March 29, 2021



# Join the Conversation!









# Bill Allen

CEO LAEDC



# Shannon Sedgwick

# DIRECTOR INSTITUTE FOR APPLIED ECONOMICS

## California Blueprint for a Safer Economy

The Four-Tier Reopening Plan...

# Tier 1 WIDESPREAD

Many non-essential indoor business operations are closed

# Tier 2 SUBSTANTIAL

Some non-essential indoor business operations are closed

# Tier 3 MODERATE

Some indoor business operations are open with modifications

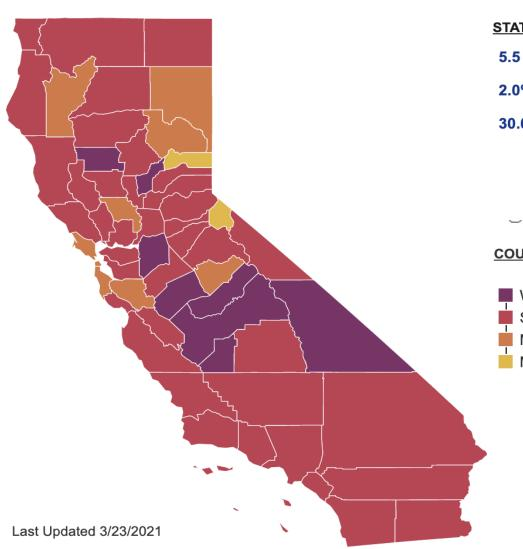
# Tier 4 MINIMAL

Most indoor business operations are open with modifications



## California Blueprint for a Safer Economy

Current Tier Assignments as of March 23, 2021



#### STATEWIDE METRICS

**5.5** New COVID-19 positive cases per day per 100K

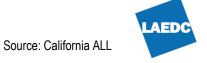
2.0% Positivity rate (7-day average)

30.0% ICU availability

#### **COUNTY RISK LEVELS**

	Counties	Population		
Widespread	8	2,545,816	<b>■</b> 6.3%	
Substantial	39	33,376,623		83.2%
Moderate	9	4,202,489	<b>1</b> 0.5%	
Minimal	2	4,232	0.0%	





#### Confirmed COVID-19 Cases

Total Cases Reported in LA County (3/24)

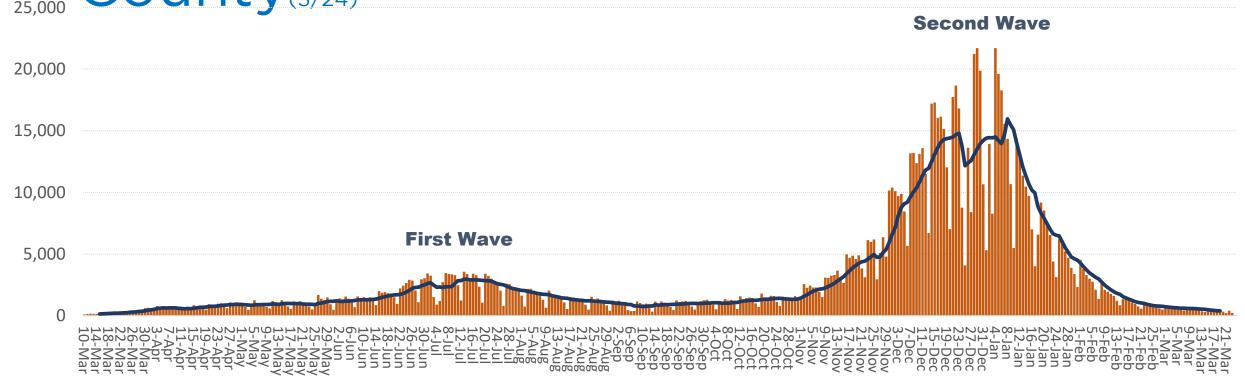
LA County now has 1,216,904 total confirmed cases (3/24)

33% of Cases in CA 39% of COVID-19 Deaths in CA





# New Daily Cases of COVID-19 in LA County(3/24)



Testing 7-Day Daily Average - Target: 15,000 Actual: 30,395-day average (3/24)

**Testing Positivity Rate: 1.6% 7-day average (3/25)** 

Daily Deaths 7-Day Average – Target: No increase over past 14 days Actual: Down -65%

Daily Hospitalizations 3-Day Average – Target: No increase over past 14 days Actual: Down -32%

**Current Hospitalizations: 3-Day Average: 713** 



Source: LA County

## Vaccine Distribution in LA County

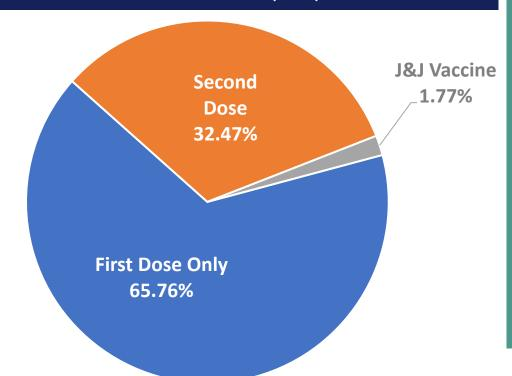
(as of 3/17/21)

#### **TOTAL DOSES ADMINISTERED**

AS OF 3/24/2021

3,794,829

**Second Doses: 1,232,348** 



#### **NOW VACCINATING**

#### PHASE 1A

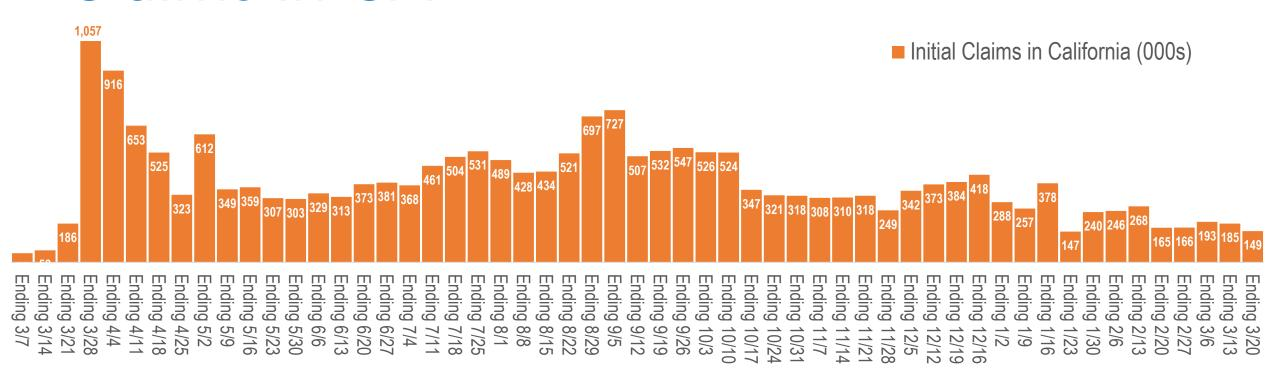
- Healthcare Workers
- Staff & Residents at Skilled Nursing Facilities
- Staff & Residents at Long-Term Care Facilities

#### PHASE 1B

- LA County Residents 65 and Older More info: webpage | PDF
- Education and Childcare More info: webpage | PDF
- Emergency Services More info: webpage | PDF
- Food and Agriculture More info: webpage | PDF
- People with Serious Health Conditions/Disabilities More info: webpage |
   PDF
- People Who Live or Work in Congregate Living Spaces More info: <u>webpage</u>
   I PDF
- Janitorial, Custodial, and Maintenance Services More info: webpage | PDF
- Transportation and Logistics More info: webpage | PDF



# Unemployment Insurance Weekly Claims in CA



#### CA Stay at home order issued March 19<sup>th</sup>

- Claims processed through the pandemic reached 21.3 million
- Extra federal stimulus payment of \$300 started December 27th and continues through September 4th
- Total unemployment benefits paid to workers through the pandemic reach \$132 billion



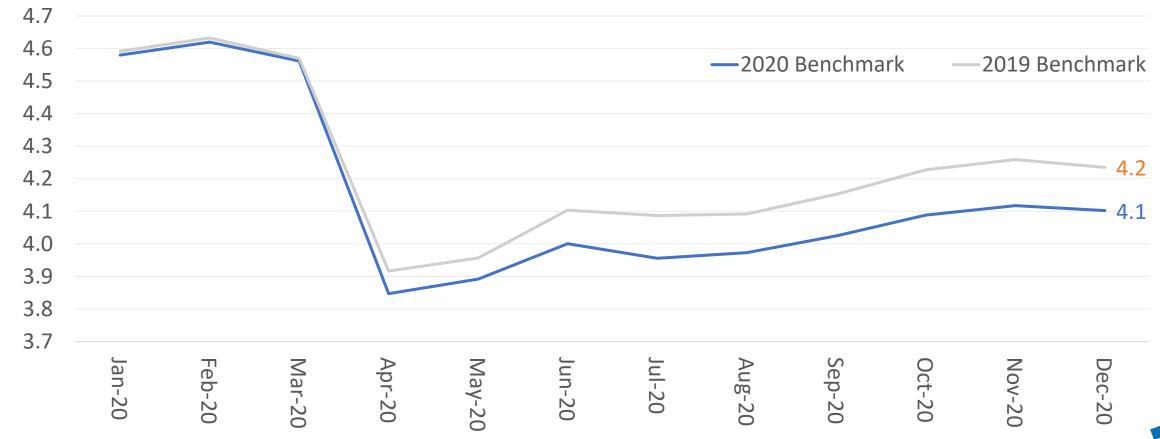


# Benchmarking

#### The New 2020 Benchmark

Nonfarm Employment in LA County

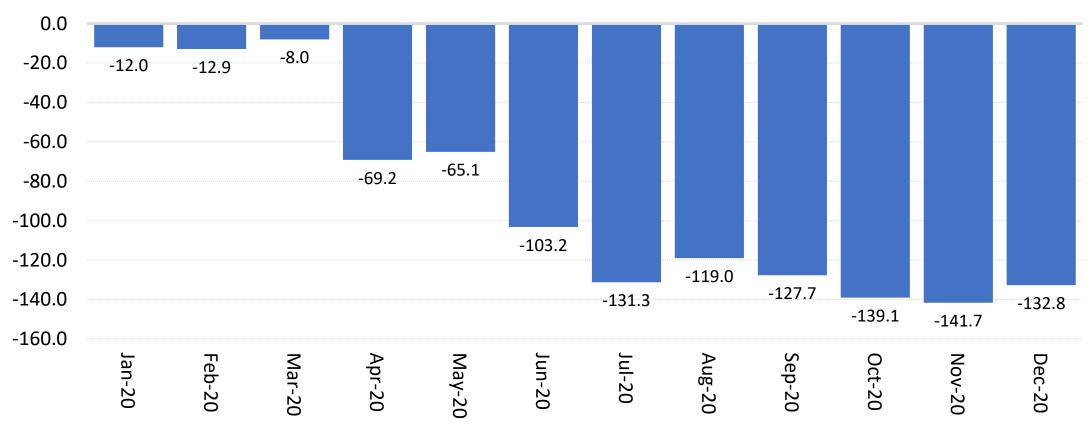
(Jobs in millions)



### The New 2020 Benchmark

#### Nonfarm Employment in LA County

Difference in jobs with the new benchmark (000s)





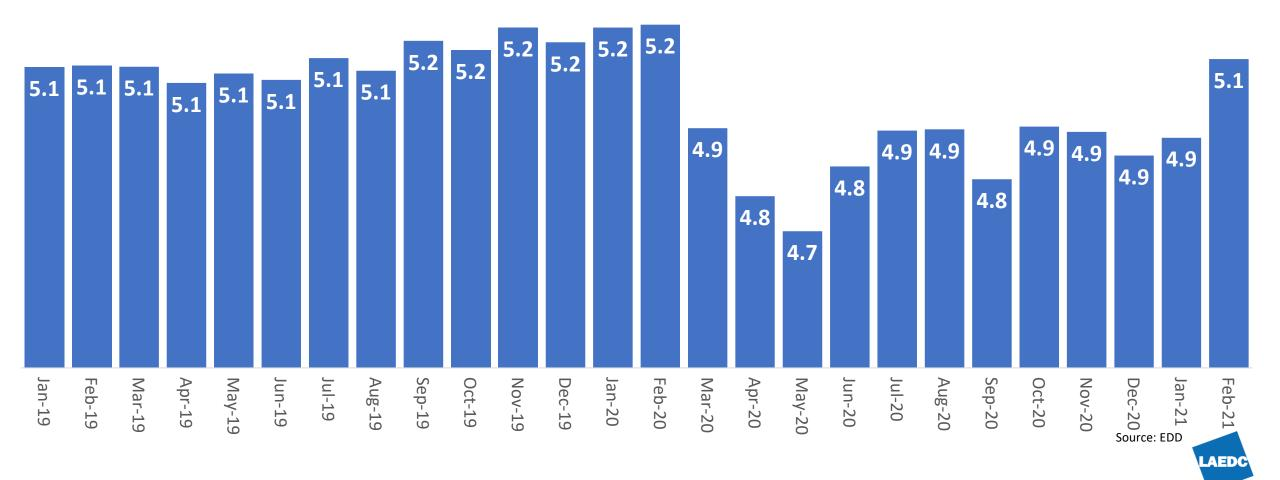


# January and February 2021 Employment in Los Angeles County

## The Labor Force in LA County

January 2019 to February 2021

(Labor force in millions)



## Unemployment Rate February 2021

LA County
Unemployment Rate:

Down by 1.8 pp from last month Up by 6.2 pp from last year **Unemployment Rate (NSA)** 



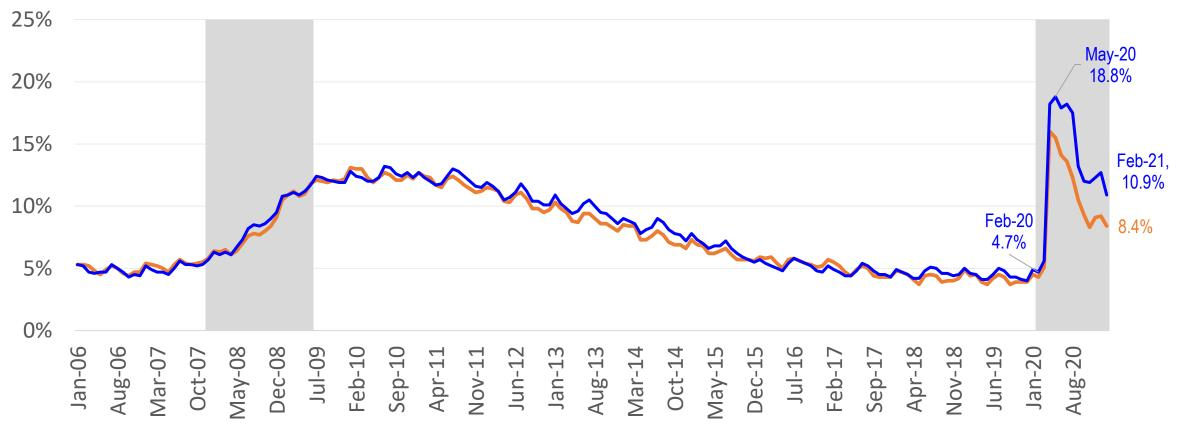
■ LA County

CA

## Monthly Unemployment Rates

NSA, Jan 2006 - February 2021

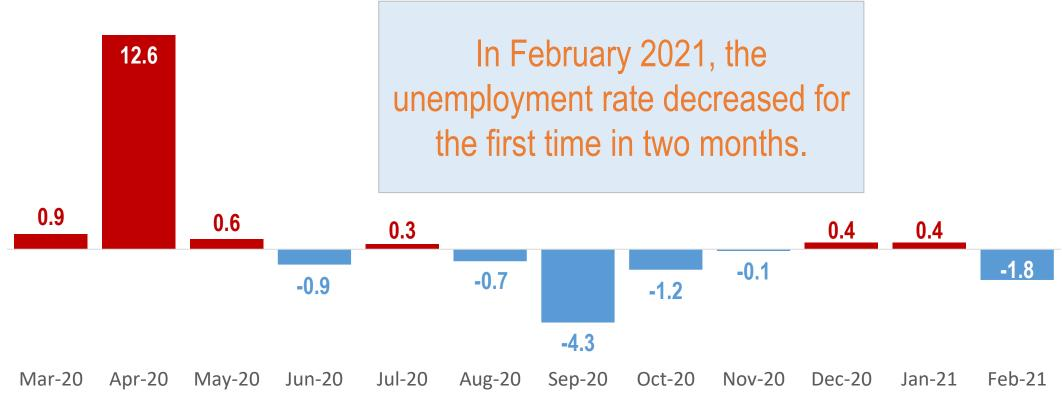






# Monthly Change in the Unemployment Rate

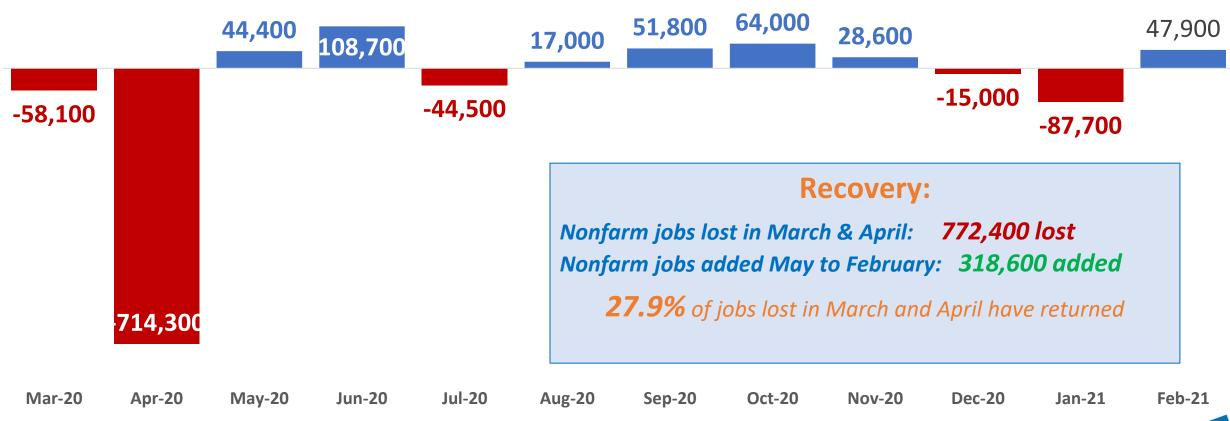
Percentage Point Change in LA County's Unemployment Rate (NSA)





## Monthly Change in LA County Payroll Employment

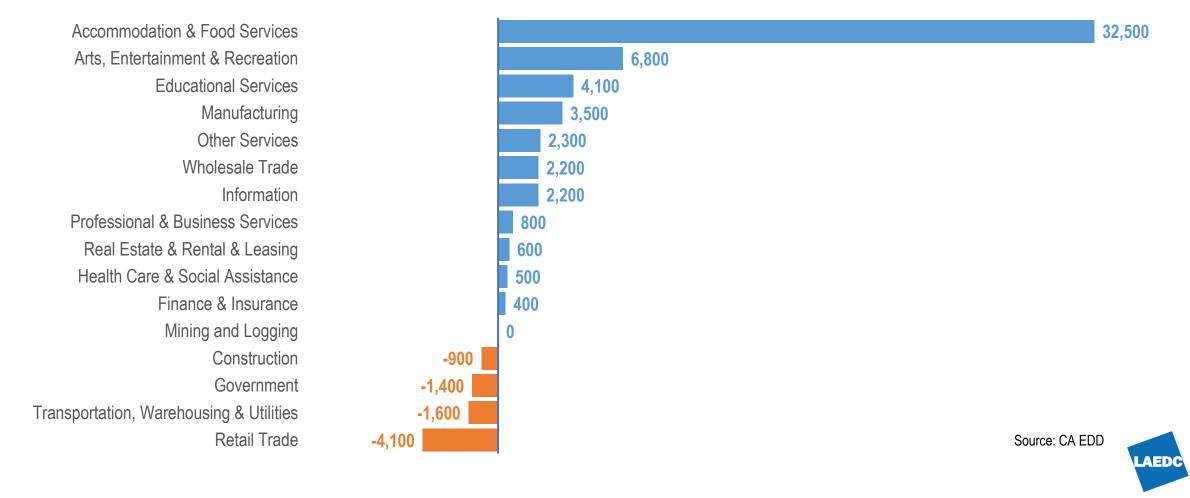
Month-over-month change in nonfarm employment



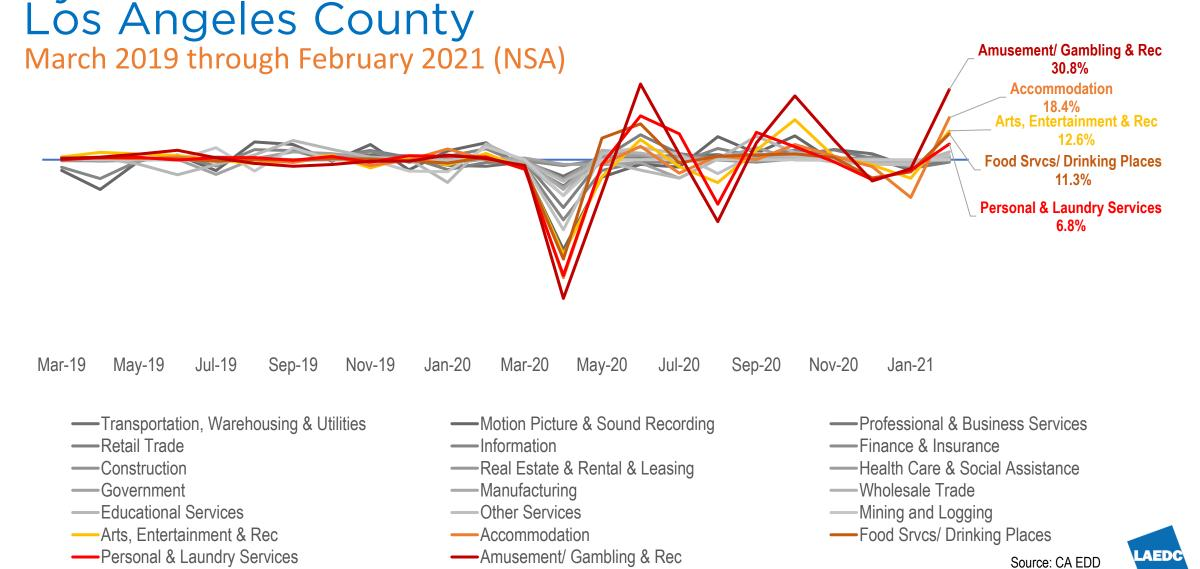


# Monthly Change in Payroll Employment by Sector Los Angeles County

#### Month-Over-Month Change in Jobs by Industry, February 2021 (NSA)

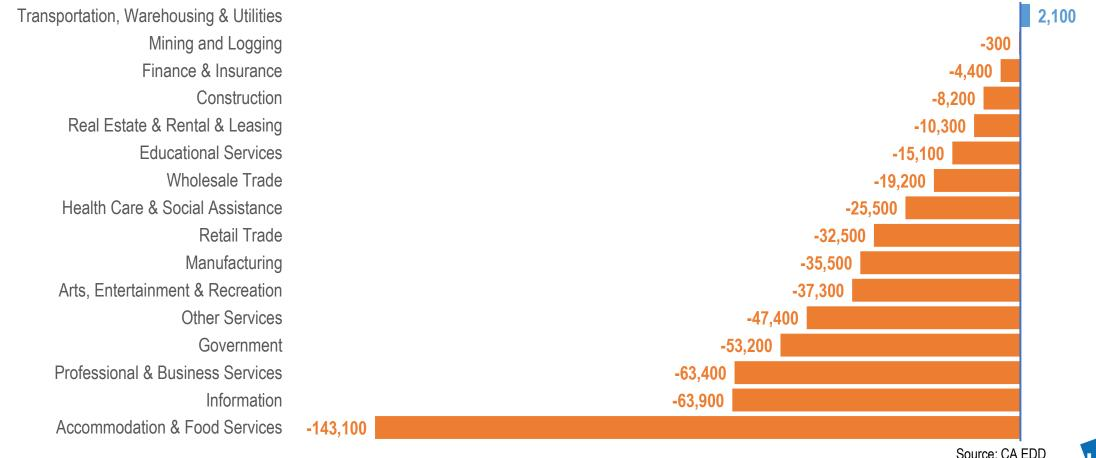


# Month-Over-Month Change in Payroll Employment by Sector



# Yearly Change in Payroll Employment by Sector Los Angeles County

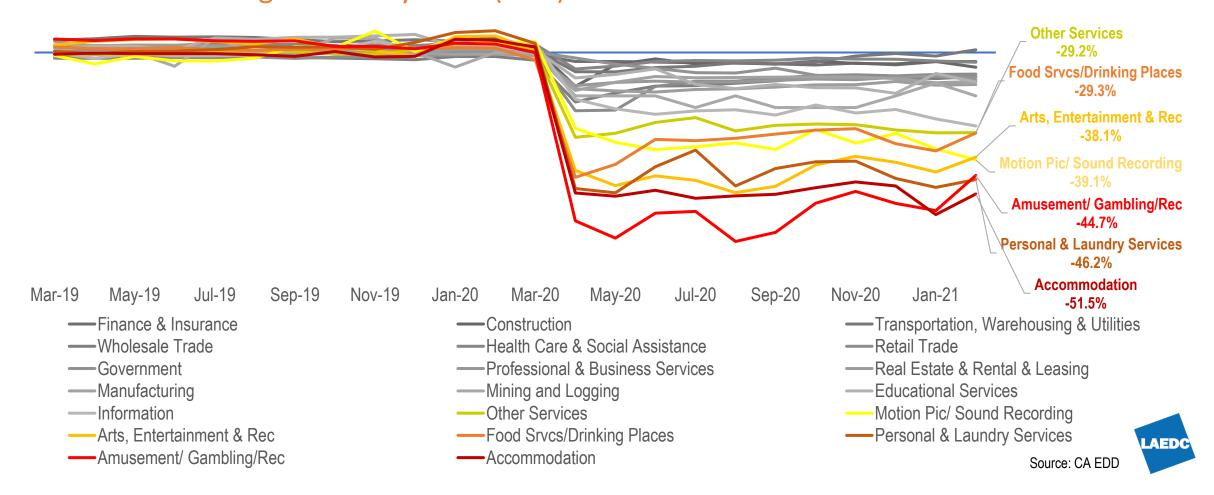
Year-Over-Year Change in Jobs by Industry, February 2021 (NSA)






## Year-Over-Year Change in Payroll Employment by Sector Los Angeles County

Year-Over-Year Change in Jobs by Industry, March 2019 through February 2021 (NSA)





# FINAL THOUGHTS





# QUESTIONS



# 88 Cities Summit

Wednesday, April 14, 2021 9:00 AM - 12:00 PM PDT

"ACHIEVING INCLUSIVE ECONOMIC RECOVERY FOR OUR REGION"



# Thank you!

- Next LAEDC Economic Briefing: April 19,2021
- Visit the LAEDC COVID-19 Response page for additional resources at <a href="https://laedc.org/coronavirus/">https://laedc.org/coronavirus/</a>.
- Do you have questions you would like answered on these webinars? Please send to <a href="mailto:shane.cullen@laedc.org">shane.cullen@laedc.org</a>.