

LAEDC

COVID-19 Economic Implications Briefing



LAEDC Mission

LAEDC works with business, education and government partners to collectively advance opportunity and prosperity for all L.A. County residents.

WWW.LAEDC.ORG



Bill Allen

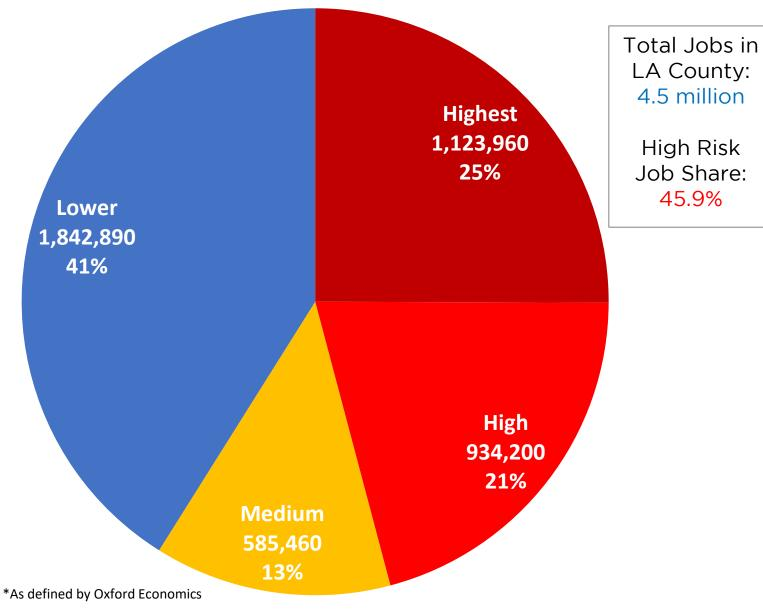
CEO LAEDC



Shannon Sedgwick

DIRECTOR INSTITUTE FOR APPLIED ECONOMICS

At Risk Jobs in LA County*



Highest Risk

Retail Trade

Arts, Entertainment, and Recreation Accommodation and Food Services Other Services (except Public Administration) High Risk Construction Manufacturing Wholesale Trade Transportation and Warehousing Medium Risk Mining, Quarrying, and Oil and Gas Extraction

Information

Real Estate and Rental and Leasing

Professional, Scientific, and Technical Services

Lower Risk

Agriculture, Forestry, Fishing and Hunting Utilities

Management of Companies and Enterprises

Administrative and Support and Waste Management and Remediation Services

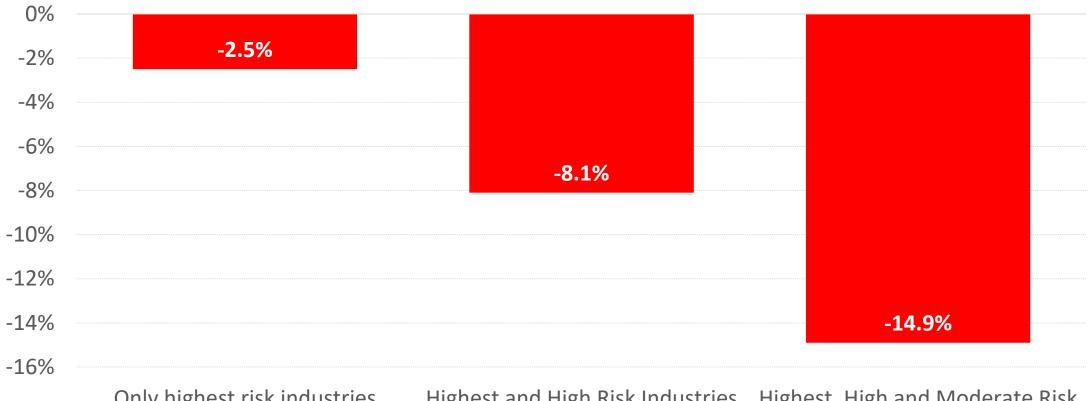
Educational Services

Health Care and Social Assistance

Public Administration



COVID-19 GCP Losses in LA County Estimates for Q2 GDP losses from Pre-COVID-19 Baseline

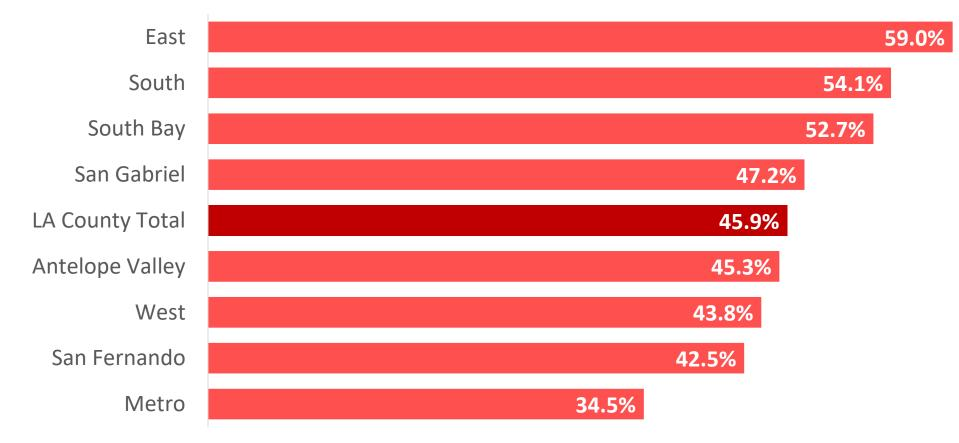


Only highest risk industries Highest and High Risk Industries Highest, High and Moderate Risk Industries



High Risk Job Shares in LA County

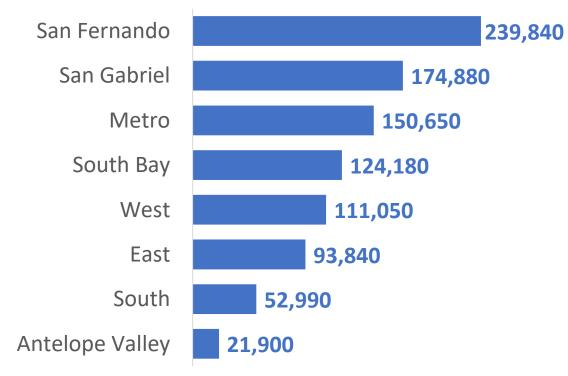
Share of Total Jobs Identified as High Risk by Service Planning Area



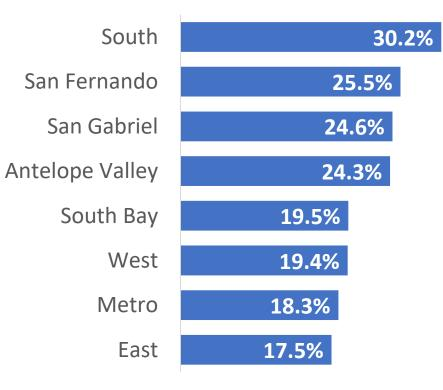


Small Businesses in LA County Businesses with Less than 20 Employees by Service Planning Area

Number of Small Businesses



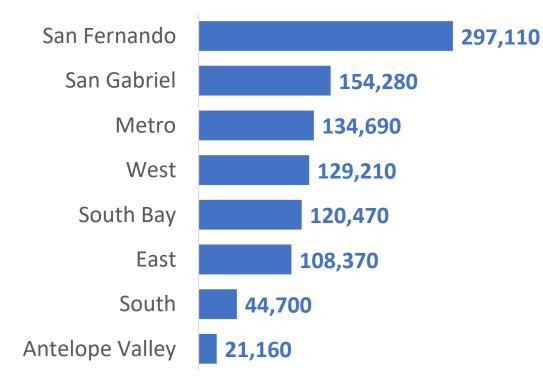
Share of Total Jobs in Small Businesses



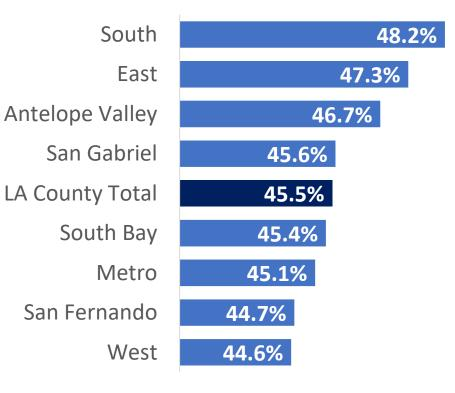


Vulnerable Workers in LA County by Service Planning Area

Earning Less than \$1,250 per Month



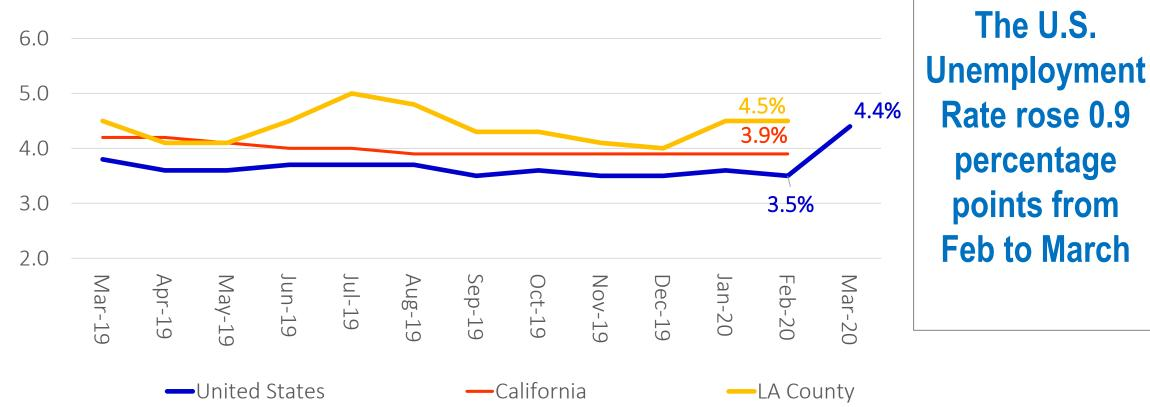
Workers' Educational Attainment: High School Diploma or Less





US Monthly Unemployment Rate

SA, March 2019 - March 2020







Source: BLS

Monthly (Change ir	ר US	Payroll	Emp	loyment	by	Sector
-----------	-----------	------	---------	-----	---------	----	--------

Over-the-month change, seasonally adjusted, March

	2020								0.1%	0.1%
· · · · · · · · · · · · · · · · · · ·	-0.5%	-0.4%	-0.4%	-0.3%	-0.2%	-0.2%	-0.1%	0.0%		
-2.7%										
Leisure & Hospitality	Total Nonfarm Employment	Construction, Mining & Logging	Other Services	Education & Health Services	Professional & Business services	Trade, transportation & utilities	Manufacturing	Financial Activities	Government	Information

QUESTIONS





Thank you!

Next week we will cover more of how the Coronavirus is impacting our local economy.

• Do you have questions you would like answered on these webinars? Please send to shane.cullen@laedc.org.